
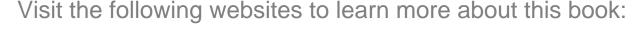
Engineering Graphics Essentials with AutoCAD 2026 Instruction

Text and Video Instruction


















TABLE OF CONTENTS

Chapter 1: Introduction to Engineering Drawings

Chapter 2: Drawing in AutoCAD®

Chapter 3: Orthographic Projections

Chapter 4: Creating Orthographic Projections in AutoCAD®

Chapter 5: Pictorial Drawings

Chapter 6: Creating Pictorial Drawings in AutoCAD®

Chapter 7: Dimensioning

Chapter 8: Dimensioning in AutoCAD®

Chapter 9: Sectioning

Chapter 10: Creating Section views in AutoCAD®

Chapter 11: Advanced Drawing Techniques

Chapter 12: Creating Advanced Drawings in AutoCAD®

Chapter 13: Tolerancing

Chapter 14: Tolerancing in AutoCAD®

Chapter 15: Threads and Fasteners

Chapter 16: Drawing Threads in AutoCAD®

Chapter 17: Assembly Drawings

Chapter 18: Creating Assembly Drawings in AutoCAD®

Appendix A: Limits and Fits

Appendix B: Threads and Fastener Tables

Appendix C: References